









The nxt^{TM} back support complies with the following crash tests when proper head support is provided by an appropriate head rest system. Low back supports without a head support system are not recommended for use in transport in a motor vehicle.

- ISO 16840-4 Wheelchair Seating part 4: Seating Systems for use in motor vehicles
- RESNA WC-4:2012 Section 20: Seating Systems for use in motor vehicles



Contents

nxt™ BACK SUPPORTS

- 04 OPTIMA SERIES OVERVIEW
- 05 QuickFit™ MOUNTING SYSTEM
- 06 HEIGHT ADJUSTABLE
- 07 HEIGHT ADJUSTABLE LOW
- 08 HEIGHT ADJUSTABLE KIDS CONTOUR
- 09 FIXED-HEIGHT PELVIC
- 10 üFit™ FIXED-HEIGHT PELVIC
- 11 FIXED-HEIGHT THORACIC
- 12 CARBON FIBER FIXED-HEIGHT THORACIC
- 13 ARMADILLO™
- 14 ARMADILLO™ WITH VICAIR® TECHNOLOGY CUSHION
- 15 BACK SUPPORT WITH VICAIR® TECHNOLOGY CUSHION

nxt™ BACK ACCESSORIES

- 16 LATERAL TRUNK/PELVIC SUPPORTS
- 18 SUPPORT PADS/PRIVACY FLAP
- 19 MultiFit™ HEAD SUPPORT

nxt[™] CUSHIONS

- 20 OVERVIEW
- 21 NüFit™
- 22 BioFit™











OPTIMA SERIES

The nxt™ Back Support Series provides a range of back support models, with pelvic or thoracic shapes having posterior, posterior lateral and posterior deep lateral support. The full or scapula cut-out shapes are designed to provide excellent support and comfort while enhancing the user's natural range of motion. The QuickFit™ hardware is fully adjustable and the pelvic positioning pads provide optimal positioning of the pelvis for exceptional comfort and support.



- A Slotted holes to allow for installation of most aftermarket head supports, headrests, belts, and harnesses
- B Alternate mounting heights, allow hardware to be installed at optional heights to achieve a proper set-up
- © Width adjustment, mounting hardware has 2" (5.1cm) of width adjustability increasing the size of a chair that each back can be used on [i.e. a 16" (40.6cm) wide back will fit a 16, 17, or 18" (40.6, 43.2, or 45.7cm) wide chair]
- (D) Pelvic cut-out for optimal pelvic positioning and support of the P.S.I.S.
- (E) One-hand quick release allows for the back to be removed from the chair with ease



Stability, Symmetry & Shoulder Freedom

Support the spinal column within the "Scapula Triangle" which improves shoulder

Provide support to the side of the pelvis and thorax to stabilize the entire spinal column.

freedom & head control.



04

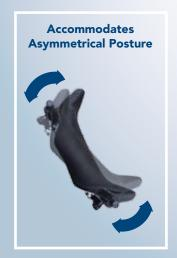
Products built for life. I dynamiches.com version 1.0

QUICKFIT™ MOUNTING SYSTEM

- Quickly and easily adjust while client is in the chair
- Accommodates asymmetrical posture
- Hardware is a discreet size and provides strength and rigidity to the back support
- 5" (12.7cm) of depth adjustment, 2.5" (6.4cm) in front or behind back canes
- Fits metric & imperial tubing including, 0.75-1" (1.9-2.5cm) back canes without shims
- Reversible for increased range
- 50° of angle adjustment (25° posterior and 25° anterior)
- Adjustable for pelvic or trunk rotation
- Install or remove clamps without taking them apart
- Fits 3 widths of chair by adjusting mounting position [i.e. a 16" (40.6cm) wide back will fit a 16, 17, or 18" (40.6, 43.2, or 45.7cm) wide chair]



B Control depth & angle adjustment









Positioning Cut-Out
Allows the bottom edge of the back support to rest in the PSIS area. This provides a space for the buttocks to protrude beyond the back for a better, more natural seated position.



Dual Density FoamDual density Polyurethane foam 1.5"(3.8cm) thick.
Soft top layer for comfort and a firm bottom layer for protection.



Low Pivot Point
The mounting hardware
attachment points have a low
pivot point designed to pivot
around the pelvis. The low pivot
point allows you to support the
pelvis while adjusting recline.
This reduces the movement
of the pelvis affected by angle
adjustment of the hardware.



Customizable ContourLateral contours can be bent in or out for better postural control and a customized fit.

nxt™ HEIGHT ADJUSTABLE **BACK SUPPORT**

Designed as a back support with height adjustability, allowing for precise targeted support of the thoracic region.

WHAT'S INCLUDED

- Two-piece lightweight aluminum shell (height adjustable)
- Depth adjustable lateral contours (Plus Contour only)
- Dual density foam back cushion
- Pelvic/lumbar pads
- Antimicrobial spacer mesh cover (washable)
- Installation hardware QuickFit cane brackets, QuickFit back brackets
- One-hand quick release

ACCESSORIES & OPTIONS

- Lateral supports
- Head supports
- Replacement cover and foam
- Active or Plus Contour options

SPECIFICATIONS - INCH (CM)

| | AC | PC | |
|----------------------------|-----------------------|----------------------|--|
| Weight* - lbs (kg) | 4.1 (1.86) | 4.7 (2.13) | |
| Height | 16 - 20 (40.6 - 50.8) | | |
| Width | 16 - 24 (40.6 - 61.0) | | |
| Contour Depth | 3.5 (7.6) | 5.5-7 (14-17.8) | |
| Weight Capacity - lbs (kg) | 300 (136.08) 22" v | vide +: 400 (181.44) | |

^{*}weight based on 16" wide shell

SIZES - INCH (CM)

| WIDTH | HEIGHT | FITS WHEELCHAIR WIDTHS |
|------------------|--------------------------|------------------------|
| 16 (40.6) | | 16 - 18 (40.6 - 45.7) |
| 18 (45.7) | | 18 - 20 (45.7 - 50.8) |
| 20 (50.8) | 16 - 20 (40.6 - 50.8) | 20 - 22 (50.8 - 55.9) |
| 22 (55.9) | | 22 - 24 (55.9 - 61.0) |
| 24 (61.0) | | 24 - 26 (61.0 - 66.0) |

HOW TO ORDER

Configure model # by selecting one option from each column:

| BASE CODE | CONTOUR | WIDTH | HEIGHT |
|-----------|-----------------------------|--------------------|--------|
| NHA | ACB (Active), PCB (Plus) | 16, 18, 20, 22, 24 | 16/20 |

Complete Model # Example: NHAACB1616/20



Products built for life. I dynamiches.com version 1.0

06



nxt[™] HEIGHT ADJUSTABLE LOW BACK SUPPORT

Designed as a back support, lower than the standard back, with height adjustability, allowing for precise targeted support of the thoracic region.

WHAT'S INCLUDED

- Two-piece lightweight aluminum shell, height adjustable
- Depth adjustable lateral contours (Plus Contour only)
- Dual density foam back cushion
- Pelvic/lumbar pads
- Antimicrobial spacer mesh cover (washable)
- Installation hardware QuickFit cane brackets, QuickFit back brackets
- One-hand quick release

ACCESSORIES & OPTIONS

- Lateral supports
- Head supports
- Replacement cover and foam
- Active or Plus Contour options
- Lateral build-up pads

SPECIFICATIONS - INCH (CM)

| | AC | PC | |
|---------------------------------|-----------------------|----------------------|--|
| Weight* - Ibs (kg) | 3.75 (1.7) | 4.35 (1.97) | |
| Height | 13 - 17 (33 - 43.2) | | |
| Width | 14 - 22 (35.6 - 55.9) | | |
| Contour Depth | 3.5 (7.6) | 5.5 - 7 (14 - 17.8) | |
| Weight Capacity - lbs (kg) | 300 (136.08) 22" v | vide +: 400 (181.44) | |
| *weight based on 16" wide shell | | | |

SIZES - INCH (CM)

| WIDTH | HEIGHT | FITS WHEELCHAIR WIDTHS |
|------------------|------------------------|------------------------|
| 14 (35.6) | | 14 - 16 (35.6 - 40.6) |
| 16 (40.6) | | 16 - 18 (40.6 - 45.7) |
| 18 (45.7) | 13 - 17 (33 - 43.2) | 18 - 20 (45.7 - 50.8) |
| 20 (50.8) | (55 :5:2) | 20 - 22 (50.8 - 55.9) |
| 22 (55.9) | | 22 - 24 (55.9 - 61.0) |

HOW TO ORDER

Configure model # by selecting one option from each column:

| BASE CODE | CONTOUR | WIDTH | HEIGHT |
|-----------|---------------------------------|--------------------|--------|
| NHA | ACBCL (Active), PCBCL (Plus) | 16, 18, 20, 22, 24 | 13/17 |

Complete Model # Example: NHAACBCL1613/17

nxt™ HEIGHT ADJUSTABLE KIDS **CONTOUR BACK SUPPORT**

Designed specifically for children. It has a low profile contour and adjusts as the child grows.

WHAT'S INCLUDED

- Two-piece lightweight aluminum shell (height adjustable)
- Dual density foam back cushion
- Breathable stretch fabric cover
- Installation hardware QuickFit cane brackets, QuickFit back brackets
- One-hand quick release [14" (35.6cm) wide model only]

ACCESSORIES & OPTIONS

- Lateral supports
- Head supports
- Replacement cover and foam

SPECIFICATIONS - INCH (CM)

| Weight* - lbs (kg) | 1.75 (0.79) |
|----------------------------|-----------------------|
| Height | 8 - 12 (20.3 - 30.5) |
| Width | 10 - 14 (25.4 - 35.6) |
| Weight Capacity - lbs (kg) | 300 (136.08) |

*weight based on 14 x 10-12.5" shell

SIZES - INCH (CM)

| WIDTH | | HEIGHT | | FITS WHEELCHAIR WIDTHS |
|------------------|-----------------------|-----------------------|------------------------|------------------------|
| 10 (25.4) | 8 - 10.5 (20 - 27) | | | 10 - 12 (25.4 - 30.5) |
| 12 (30.5) | | 9 - 11.5 (23 - 29) | | 12 - 14 (30.5 - 35.6) |
| 14 (35.6) | | | 10 - 12.5 (25 - 32) | 14 - 16 (35.6 - 40.6) |

HOW TO ORDER

Configure model # by selecting one option from each column:

| BASE CODE | WIDTH | HEIGHT |
|-----------|------------|-------------------------|
| NHAKCB | 10, 12, 14 | 8-10.5, 9-11.5, 10-12.5 |

Complete Model # Example: NHAKCB14/10-12.5

Optional lateral supports (not included) which provide additional postural support to increase contour depth, or add optional contour laterals, which are width adjustable to accommodate for growth. (see page 16-17 for details)






© Fixed lower section supports the pelvis

thoracic support

D Two-piece lightweight aluminum shell





dynamic Products built for life. | dynamichcs.com version 1.0

08



nxt[™] FIXED-HEIGHT PELVIC BACK SUPPORT

Designed to provide stability in the pelvic region for users with good trunk control or to enhance thoracic support.

WHAT'S INCLUDED

- One piece aluminum shell
- Depth adjustable lateral contours (Plus Contour only)
- Dual-density foam back cushion
- Antimicrobial spacer mesh cover (washable)
- Installation hardware QuickFit cane brackets, QuickFit back brackets
- One-hand quick release

ACCESSORIES & OPTIONS

- Lateral supports
- Head supports
- Replacement cover and foam
- Active or Plus Contour options

SPECIFICATIONS - INCH (CM)

| | AC | PC | | |
|----------------------------|-----------------------|----------------------|--|--|
| Weight* - Ibs (kg) | 2.6 (1.18) | 3.3 (1.5) | | |
| Height | 16 - 20 (40.6 - 50.8) | | | |
| Width | 16 - 22 (40.6 - 55.9) | | | |
| Contour Depth | 3 (7.6) | 5.5 - 7 (14 - 18) | | |
| Weight Capacity - lbs (kg) | 300 (136.08) 22" v | vide +: 400 (181.44) | | |

^{*}weight based on 16 x 16" shell

SIZES - INCH (CM)

| WIDTH | | HEIGHT | FITS WHEELCHAIR WIDTHS | | |
|------------------|--------------|--------|------------------------|-----------------------|-----------------------|
| 16 (40.6) | | | | 16 - 18 (40.6 - 45.7) | |
| 18 (45.7) | 16 | 18 | 20 | 18 - 20 (45.7 - 50.8) | |
| 20 (50.8) | (40.6) (45.3 | (45.7) | (45.7) (50.8) | (50.8) | 20 - 22 (50.8 - 55.9) |
| 22 (55.9) | | | | | 22 - 24 (55.9 - 61.0) |

HOW TO ORDER

Configure model # by selecting one option from each column:

| BASE CODE | CONTOUR | WIDTH | HEIGHT |
|-----------|---------------|----------------|------------|
| N | ACB (Active), | 16, 18, 20, 22 | 16, 18, 20 |

Complete Model # Example: NACB1616

nxt[™] üFit[™] CUSTOMIZABLE CONTOUR, FIXED-HEIGHT PELVIC BACK SUPPORT

Designed to be customized to uniquely fit users with Scoliosis, Kyphosis, and other spinal deformities. The main foam support layer is comprised of removable/customizable üCube™ foam blocks, which can be individually removed and/or cut to create a unique fit that accommodates each user's unique needs. A secondary layer of foam ensures the contour is smooth and prevents any exposure of the shell.

WHAT'S INCLUDED

- One piece aluminum shell
- Depth adjustable lateral contours (plus contour only)
- üCube™ polyurethane foam blocks (dual 2 x 2")
- Medium density foam cushion overlay
- Cover 4 Way Stretch Startex fabric front, Super Strong fabric back
- Installation hardware QuickFit cane brackets, QuickFit back brackets, one-hand quick release

ACCESSORIES & OPTIONS

- Head supports
- Custom Visco Gel mid section
- Replacement üCubes™
- Replacement cover and foam
- Active or Plus Contour options

SPECIFICATIONS - INCH (CM)

| | AC | PC | |
|----------------------------|-----------------------|----------------------|--|
| Weight* - lbs (kg) | 7.2 (3.3) | 7.9 (3.6) | |
| Height | 16 - 20 (40.6 - 50.8) | | |
| Width | 14 - 24 (35.6 - 61.0) | | |
| Contour Depth | **6.25 (15.9) | | |
| Weight Capacity - lbs (kg) | 300 (136.08) 22" v | vide +: 400 (181.44) | |

*weight based on 16 x 16" shell **deduct up to 3.25" (8.3cm) for foam cushioning

SIZES - INCH (CM)

| WIDTH | | | | FITS WHEELCHAIR WIDTHS |
|------------------|--------------|--------------|--------------|------------------------|
| 14 (35.6) | | | | 14 - 16 (35.6 - 40.6) |
| 16 (40.6) | | | | 16 - 18 (40.6 - 45.7) |
| 18 (45.7) | 16 (50.8) | 18 (45.7) | 20 (50.8) | 18 - 20 (45.7 - 50.8) |
| 20 (50.8) | (50.5) | (40.77 | (55.5) | 20 - 22 (50.8 - 55.9) |
| 22 (55.9) | | | | 22 - 24 (55.9 - 61.0) |

HOW TO ORDER

10

 Configure model # by selecting one option from each column:

 BASE CODE
 CONTOUR
 WIDTH
 HEIGHT

 NOUF
 ACB (Active), PCB (Plus)
 14, 16, 18, 20, 22
 16, 18, 20

Complete Model # Example: NOUFACB1816





uCubes stay in place without Velcro! uCubes have special pins which keep them securely attached to the aluminum shell, yet allow for easy removal.

A One-piece aluminum shell

B Easily removeable üCube™
foam blocks allows
adjustability of the contour
shape for a customized fit
for the user (üCubes are also
individually customizable by
cutting them to suit the user
as required)

© Centre foam overlay which grants easy access to üCubes

Side contour foam overlays for stability and added comfort

Double zipper on cover allows for quick and easy access to the üCubes



In dynamic Products built for life. I dynamichcs.com



†Active Contour model only

nxt[™] FIXED-HEIGHT THORACIC BACK SUPPORT

Allows for optimal pelvic positioning while providing proper support to the user's thoracic region.

WHAT'S INCLUDED

- One-piece aluminum shell
- Depth adjustable lateral contours (Plus Contour only)
- Dual-density foam back cushion
- Antimicrobial spacer mesh cover (washable)
- Installation hardware QuickFit cane brackets, QuickFit back brackets
- One-hand quick release

ACCESSORIES & OPTIONS

- Lateral supports
- Head supports
- Replacement cover and foam
- Active or Plus Contour options

SPECIFICATIONS - INCH (CM)

| | AC | PC | |
|----------------------------|--|-----------|--|
| Weight* - lbs (kg) | 2.7 (1.22) | 3.3 (1.5) | |
| Height | 9 - 19 (22.8 - 48.3) | | |
| Width | 14 - 31 (35.5 - 78.8) 15 - 31 (38.1 - 78.8) | | |
| Contour Depth | 3 (7.6) 5.5 - 7 (14 - 18) | | |
| Weight Capacity - lbs (kg) | 300 (136.08) 22" wide +: 400 (181.44) **25"wide + 500 (227) | | |

^{*}weight based on 16 x 16" shell **when using optional 4-point hardware

SIZES - INCH (CM)

| | EELCHAIR WIDTHS 16 (35.6 - 40.6) |
|---------------------------------|-------------------------------------|
| 14 † (35.6) | 16 (35 6 40 6) |
| 14 (55.5) | 10 (33.0 - 40.0) |
| 15 (38.1) 15 - | 17 (38.1 - 43.2) |
| | 18 (40.6 - 45.7) |
| | 19 (43.2 - 48.3) |
| | 20 (45.7 - 50.8) |
| | 21 (48.3 - 53.3) |
| 20 (50.8) 20 - | 22 (50.8 - 55.9) |
| 21 (53.3) 16 21 - | 23 (53.3 - 58.4) |
| 22 (55.9) (50.8) 19 22 - | 24 (55.9 - 61.0) |
| 23 (58.4) (48.2) 23 - | 25 (58.4 - 63.5) |
| 24 (61.0) | 26 (61.0 - 66.0) |
| 25 (63.5) 25 - | 27 (63.5 - 68.6) |
| 26 (66.0) 26 - | 28 (66.0 - 71.1) |
| 27 (68.6) 27 - | 29 (68.6 - 73.7) |
| 28 (71.1) 28 - | 30 (71.1 - 76.2) |
| 29 (73.7) 29 - | 31 (73.7 - 78.8) |

HOW TO ORDER

Configure model # by selecting one option from each column:

| BASE CODE | CONTOUR | WIDTH | HEIGHT |
|-----------|-----------------------------|---|---------------|
| NO | ACB (Active), PCB (Plus) | 14 [†] , 15, 16, 17, 18 19, 20, 21, 22, 23, 24, 25, 26, 27, 28, 29 | 9, 13, 16, 19 |

Complete Model # Example: NOACB1616



nxt[™] CARBON FIBER **FIXED-HEIGHT THORACIC BACK SUPPORT**

Designed for active users wishing to keep the total weight of their chair down without sacrificing material strength or performance.

WHAT'S INCLUDED

- One piece carbon fiber shell
- Depth adjustable lateral contours (Plus Contour only)
- Dual density foam back cushion
- Antimicrobial spacer mesh cover (washable)
- Installation hardware QuickFit cane brackets & QuickFit back brackets

ACCESSORIES & OPTIONS

- Lateral supports
- Head supports
- Replacement cover and foam
- Optional one hand quick release
- Active or Plus Contour options
- Optional fixed hardware (add F to end of model #)

SPECIFICATIONS - INCH (CM)

| | AC | PC |
|----------------------------|-----------------------|-----------------------|
| Weight* - lbs (kg) | 1.75 (0.78) | 2.1 (0.95) |
| Height | 9 - 16 (22 | 2.8 - 40.6) |
| Width | 14 - 22 (35.5 - 55.9) | 15 - 22 (38.1 - 55.9) |
| Contour Depth | 3 (7.6) | 5.5 - 7 (14 - 18) |
| Weight Capacity - lbs (kg) | 300 (136.08) | |

^{*}weight based on 16 x 16" shell

SIZES - INCH (CM)

| WIDTH | | HEIGHT | | FITS WHEELCHAIR WIDTHS | | | | |
|-------------------------------|--|--------------|--|------------------------|-----------------------|-----------------------|--------------|-----------------------|
| 14 [†] (35.6) | | 13 (45.7) | | | 14 - 16 (35.6 - 40.6) | | | |
| 15 (38.1) | | | | 15 - 17 (38.1 - 43.2) | | | | |
| 16 (40.6) | | | | 16 - 18 (40.6 - 45.7) | | | | |
| 17 (43.2) | | | | | | | 16 (50.8) | 17 - 19 (43.2 - 48.3) |
| 18 (45.7) | | | | (30.0) | 18 - 20 (45.7 - 50.8) | | | |
| 19 (48.3) | | | | 1 | | 19 - 21 (48.3 - 53.3) | | |
| 20 (50.8) | | | | | 20 - 22 (50.8 - 55.9) | | | |

HOW TO ORDER

Configure model # by selecting one option from each column:

| BASE CODE | CONTOUR | WIDTH | HEIGHT |
|-----------|-----------------------------|--|-----------|
| NOCF | ACB (Active), PCB (Plus) | 14 [†] , 15, 16, 17, 18 19, 20 | 9, 13, 16 |

Complete Model # Example: NOCFACB1616



E Manufactured from T700 high-modulus carbon fiber, the lightest and most rigid available



B Deep, depth adjustable lateral contours for optimal midline support and positioning (Plus Contour only)

© One-piece ultra-light carbon fiber shell

D Lateral contours are higher, targeting better support in the thoracic region while maintaining optimal pelvic positioning



†Active Contour model only

dynamic Products built for life. | dynamichcs.com version 1.0



nxt[™] ARMADILLO[™] BACK

A multi-adjustable postural support back which features a three section modular shell with dual density visco gel and polyurethane foam back cushion. Designed to adjust to fit the unique contour of the user's spine and to accommodate users with kyphosis and other spinal deformities.

WHAT'S INCLUDED

- Aluminum three-section modular shell
- Dual-density foam back cushion visco gel top layer, polyurethane base
- Breathable stretch fabric cover
- Installation hardware QuickFit cane brackets, QuickFit back brackets

ACCESSORIES & OPTIONS

- Lateral supports
- Head supports
- Replacement outer cover and foam

SPECIFICATIONS

| Back Shell Weight* | 3.9lbs (1.77kg) |
|-----------------------|------------------------------|
| Height | 16 - 18" (40.6 - 45.7cm) |
| Fits Wheelchair Width | 14 - 26" (35.6 - 66.0cm) |
| Top Adjustability | 40° Anterior - 20° Posterior |
| Lower Adjustability | 30° Anterior - 30° Posterior |
| Max user weight | 400lbs (181.4kg) |

^{*}weight based on 16 x 16" shell

SIZES - INCH (CM)

| WIDTH | HEIGHT | | FITS WHEELCHAIR WIDTHS |
|------------------|-----------|-----------|------------------------|
| 14 (35.6) | 17 /40 / | | 14 - 16 (35.6 - 40.6) |
| 16 (40.6) | 16 (40.6) | | 16 - 18 (40.6 - 45.7) |
| 18 (45.7) | | | 18 - 20 (45.7 - 50.8) |
| 20 (50.8) | | 10 /4F 7\ | 20 - 22 (50.8 - 55.9) |
| 22 (55.9) | | 18 (45.7) | 22 - 24 (55.9 - 61.0) |
| 24 (61.0) | | | 24 - 26 (61.0 - 66.0) |

HOW TO ORDER

Configure model # by selecting one option from each column:

| BASE CODE | WIDTH | HEIGHT |
|-----------|------------------------|--------|
| NVMAPSB | 14, 16, 18, 20, 22, 24 | 16, 18 |

Complete Model # Example: NMAPSB1416

nxt[™] ARMADILLO[™] BACK WITH VICAIR® TECHNOLOGY CUSHION

A multi-adjustable postural support back which features a three section modular shell with a *Vicair* back cushion with multiple pockets containing SmartCellsTM. In addition to the features offered with the foam back *Armadillo*, the *Vicair* cushion can be customized to effect the shape of the contour incrementally and permanently.

WHAT'S INCLUDED

- Aluminum three-section modular shell
- Customizable Vicair 9-pocket cushion
- Breathable stretch fabric cover
- Installation hardware QuickFit cane brackets, QuickFit back brackets

ACCESSORIES & OPTIONS

- Lateral supports
- Head supports
- Replacement outer cover

SPECIFICATIONS

| Back Shell Weight* | 3.9lbs (1.77kg) |
|-----------------------|------------------------------|
| Height | 16 - 18" (40.6 - 45.7cm) |
| Fits Wheelchair Width | 14 - 22" (35.6 - 55.9cm) |
| Top Adjustability | 40° Anterior - 20° Posterior |
| Lower Adjustability | 30° Anterior - 30° Posterior |
| Max user weight | 300lbs (136.08kg) |

^{*}weight based on 16 x 16" shell

SIZES - INCH (CM)

| WIDTH | HEIGHT | | FITS WHEELCHAIR WIDTHS | |
|------------------|-----------|-----------|------------------------|--|
| 14 (35.6) | 16 (40.6) | | 14 - 16 (35.6 - 40.6) | |
| 16 (40.6) | 10 (40.0) | | 16 - 18 (40.6 - 45.7) | |
| 18 (45.7) | | 40 /4F 7\ | 18 - 20 (45.7 - 50.8) | |
| 20 (50.8) | | 18 (45.7) | 20 - 22 (50.8 - 55.9) | |

HOW TO ORDER

Configure model # by selecting one option from each column:

| BASE CODE | WIDTH | HEIGHT |
|-----------|----------------|--------|
| NVMAPSB | 14, 16, 18, 20 | 16, 18 |

Complete Model # Example: NVMAPSB1416







Adjustable compartments with SmartCellTM Technology allows for pressure redistribution and positioning, preventing skin breakdown.

- A Incrementally adjustable width, height, depth & angle
- B Central compartment allows off-loading of the spine
- © Stepless width adjustment
- Allows proper placement of the gluteal shelf
- **E** Customize the contour to fit the spinal deficiency
- (F) Incremental adjustments can be made as often as required
- G Adjustable Vicair Cushion has nine pockets which are individually accessible to customize for maximum postural support and comfort



D





nxt™ BACK WITH VICAIR® TECHNOLOGY CUSHION

Designed to address kyphotic users postures, or users with potential for skin breakdown on the their spine.

WHAT'S INCLUDED

- One-piece aluminum shell
- Vicair back cushion with SmartCells
- Depth adjustable lateral contours
- Antimicrobial spacer mesh cover (washable)
- Installation hardware QuickFit cane brackets, QuickFit back brackets
- One-hand quick release

ACCESSORIES & OPTIONS

- Lateral supports
- Head supports
- Replacement cover

SPECIFICATIONS

| Back Shell Weight* | 3.7lbs (1.68kg) |
|-----------------------|------------------------------|
| Height | 16 - 20" (40.6 - 50.8cm) |
| Fits Wheelchair Width | 16 - 22" (40.6 - 55.9cm) |
| Top Adjustability | 40° Anterior - 20° Posterior |
| Lower Adjustability | 30° Anterior - 30° Posterior |
| Max user weight | 300lbs (136.08kg) |

^{*}weight based on 16 x 16" shell

SIZES - INCH (CM)

| WIDTH | HEIGHT | | FITS WHEELCHAIR WIDTHS |
|------------------|-----------|-----------|------------------------|
| 16 (40.6) | | | 16 - 18 (40.6 - 45.7) |
| 18 (45.7) | 16 (40.6) | 18 (45.7) | 18 - 20 (45.7 - 50.8) |
| 20 (50.8) | | | 20 - 22 (50.8 - 55.9) |

HOW TO ORDER

Configure model # by selecting one option from each column:

| BASE CODE | WIDTH | HEIGHT |
|-----------|------------|--------|
| NVCB | 16, 18, 20 | 16. 18 |

Complete Model # Example: NVCB1616





ACCESSORIES: LATERAL TRUNK/PELVIC SUPPORTS

A wide range of thoracic trunk supports are available for *nxt* backs supports. These included fixed and swing away options, arm styles with single or dual pads in multiple sizes. Pads are adjustable in angle, length and positon. All supports have neoprene covers available.

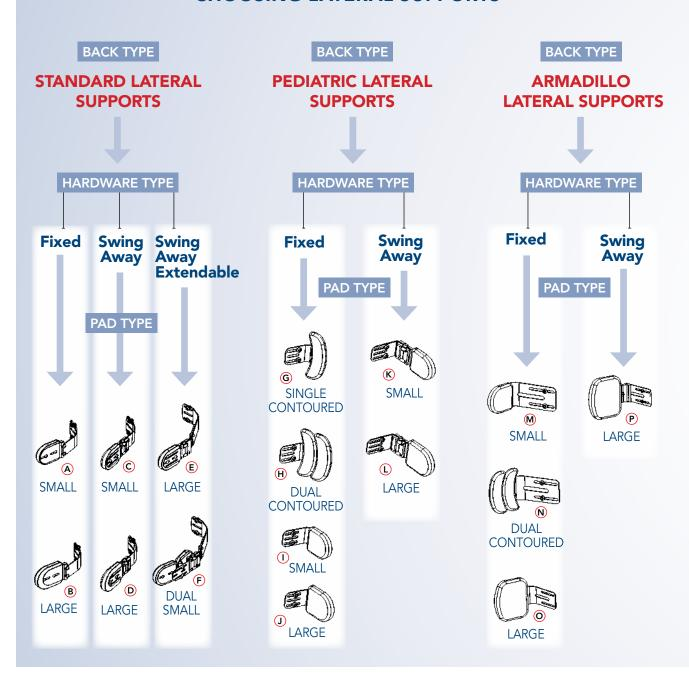
3 TYPES OF HARDWARE

- 1. FIXED Lateral remains fixed in place, for users that require permanent support
- 2. SWING AWAY Lateral can be adjusted around the hinge to set proper contact point with client, in addition "swings away" on a pivot point to allow for easier transfers, or a break from support
- 3. SWING AWAY EXTENDABLE (available with standard laterals only) Lateral has significantly more adjustability to ensure proper lateral or anterior lateral contact with client, in addition "swings away" on a pivot point to allow for easier transfers, or a break from support

5 TYPES OF PADS

- SMALL when minimal surface area of support is required - pad is approximately 3.5" deep x 3.25" high (8.9x8.3cm)
- 2. SMALL DUAL ADJUSTABLE (for use on the Swing Away Extendable hardware only) angle between pads can be adjusted to fit the contour of and provide customized contact with the client each pad is approximately 3.5" deep x 3.25" high (8.9x8.3cm)
- LARGE when more surface area of support is required - pad is approximately 4" deep x 3. 5" high (10.2x8.9cm)
- 4. CONTOUR when the client needs subtle lateral support added to a mild contoured back (offered in two depths, single pad or double pad) each pad is approximately 2" deep x 5.5" high (5.1x14.0cm)
- 5. XL (Armadillo only) maximum depth to ensure support clears the back substrate while providing increase surface area for contact with client - pad is approximately 6.5" deep x 7.5" high (16.5x19.1cm)

CHOOSING LATERAL SUPPORTS



16

Products built for life. | dynamiches.com

STANDARD LATERAL SUPPORTS



Short Fixed Arm with Small Pad NLAFS-NLPHS



Short Fixed Arm with Large Pad NLAFS-NLPHL



Short Swing-Away Arm with Small Pad NLASS-NLPSS



Short Swing-Away Arm with Large Pad NLASS-NLPSL



Extendable Swing-Away Arm with Large Pads NLASA-NLPSL



Extendable
Swing-Away Arm with
Dual Small Pads
NLASA-NLPTSS

PEDIATRIC LATERAL SUPPORTS



Fixed Arm with
Single Contoured Pad
NKLAF-NLPCS



Fixed Arm with

Dual Contoured Pad

NKLAF-NLPCD



Fixed Arm with Small Pad NKLAF-NLPS



Fixed Arm with Large Pad NKLAF-NLPL



Swing-Away Arm with Small Pad NKLAS-NLPSS



Swing-Away Arm with Large Pad NKLAS-NLPSL

ARMADILLO LATERAL SUPPORTS



Fixed Arm with Small Pad NMAPS-LPS



Fixed Arm with Dual Contoured Pad NMAPS-LCS



Fixed Arm with Large Pad NMAPS-DLTSF



Swing-Away Arm with Large Pad NMAPS-DLTSS

NEOPRENE COVERS



Standard NIB-0572



Single Contour NIB-0574



Double Contour NIB-0573



Armadillo Large NIB-1413



ACCESSORIES: LUMBAR / PELVIC & LATERAL SUPPORT PADS

These foam pads are designed to be used as additional built up support in areas where more support is required. They are installed between the back shell and the back cushion and can be readjusted at any time. Pads are sold in pairs

| NIB-0190 | Lumbar/Pelvic Pads |
|----------|----------------------------|
| NIB-0191 | Small Lateral Support Pads |
| NIB-0192 | Large Lateral Support Pads |

ACCESSORIES: PRIVACY FLAP

Made of durable spacer mesh, it is designed to add privacy for the user by covering the gap between the cushion and the back support.

| NIB-1078 | For 14"-16" (35.6-40.6cm) wide back supports |
|----------|--|
| NIB-1079 | For 17"-19" (43.2-48.3cm) wide back supports |
| NIB-1080 | For 20"-22" (50.8-55.9cm) wide back supports |

- **A** Lateral Support Pad
- **B** Lumbar/Pelvic **Support Pad**
- © Fastens to inside of cover with Velcro to secure in place
- **D** Tapered edge for smooth transition into back foam





- A Fastens to cover with Velcro to secure in place
- B Installs under cushion to allow for depth adjustability

dynamic Products built for life. | dynamichcs.com version 1.0

18

Flip Back Motion





- (A) Comfortable layered foam pad
- **B** Removable washable cover
- © Curved depth & angle adjustment feature provides a wide range of settings
- D Vertical post can be set in **three** different rotation orientations
- **E** Latch style clamp for easy height adjustment & removal
- F Wipe down cover
- G Additional quick adjustment levers, allowing for the option of easy multiple adjustments without the use of tools.



ACCESSORIES: MultiFit™ HEAD SUPPORT

Consists of two parts – fixtures and pads. To complete an order, specify the desired type of fixture and the size of pad required. Pad and/or fixture components can also be ordered separately.

WHAT'S INCLUDED

- Fixtures complete assembly with installation fixtures and two additional quick adjustment levers (if specified, comes with flip back kit)
- Pads layered foam pad, removable/washable cover, and wipe down cover

HOW TO ORDER

FIXTURES

| NIB-0747 | Standard head support fixture |
|----------|---|
| NIB-1306 | Standard head support fixture with flip back |
| NIB-1210 | Flip back kit (is added to the standard support fixture to make it a flip back) |
| NIB-1200 | Universal head support adapter |

PADS

| NIB-0785 | Contoured 9 x 5" (22.9 x 12.7cm) multi-adjustable head support pad |
|----------|--|
| NIB-0784 | Large rectangular 10 x 5" (25.4 x 12.7cm) multi-adjustable head support pad |
| NIB-0818 | Extra large rectangular 14 x 5" (35.6 x 12.7cm) multi-adjustable head support pad |



Contoured (NIB-0785)



Large (NIB-0784)



(NIB-0818)



CUSHIONS

nxt[™] cushions have been designed to ensure that pre-ischial support prevents sliding and provides pelvic support. The moderate abductor/adductor contour ensures mid-line positioning of the femurs.

The radius at the rear provides sacral support in addition to matching the contour of modular back supports. The bevel on the front edge accommodates foot propellers, users who wish to sit with a tight front frame angle or those with tight hamstrings. nxt cushions come standard with an outer and inner cover. The outer cover is an air mesh cover provides comfort and keeps temperatures low. It has a textured non-skid bottom with loop Velcro and a carry strap.

The inner cover is fluid proof yet breathable. It is made of multi-directional stretch fabric allowing proper immersion. It has a zipper to allow for easy removal of the foam and can be wiped clean after each use. A fluid proof incontinence cover is an available option.

PELVIC OBLIQUITY/LATERAL PADS

Available in 0.5" (1.3cm) or can be doubled to 1" (2.5cm), are easy to install in a variety of locations

with double-sided tape and trimmed to fit. Can be used as a pelvic obliquity build up or adduction for thighs.



SOLID SEAT INSERT

Slim profile solid seat inserts are available to provide a firm sitting surface and are contoured to eliminate the hammock effect when cushions are used on a sling seat.

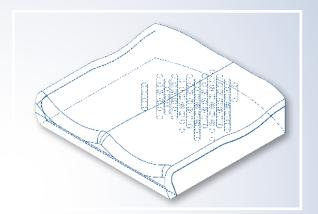


Breathable fluid-proof inner cover made with multi-directional stretch fabric, for immersion, wipes clean between washes

- A Radius cut rear for sacral support
- **B Pre-ischial support** prevents sliding while providing pelvic support
- C Air mesh cover for comfort & low temperatures
- Moderate abductor/adductor contour for mid-line positioning of the femurs
- **E Beveled front edge** for foot propellers or users who want to sit with a tight front frame angle or who have tight ham strings
- **E Textured non-skid bottom** with loop Velcro & carry strap



Anatomically shaped SPS (Selectively Perforated Softening) perforations are anatomically positioned to support the ischial/sacral area to prevent sliding and shear and maintain pelvic positioning. Provides immersion and lower pressures to the bony prominences while supporting surrounding areas that can take a higher load.





Products built for life. | dynamichcs.com



nxt™ BioFIT™ CUSHION

The *nxt BioFit* multi-layer design provides deep immersion and support for skin protection for users at medium to high risk of skin break down, by redistributing pressure over the full sitting surface of the cushion.

WHAT'S INCLUDED

- Foam cushion
- Inner cover
- Outer cover

ACCESSORIES & OPTIONS

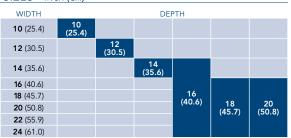
- Fluid proof incontinent cover
- Replacement outer cover
- Replacement inner cover
- Pelvic obliquity/lateral pad
- Solid seat insert

SPECIFICATIONS

| Cushion Weight* | 2.4lbs (1.09kg) | 2.4lbs (1.09kg) | |
|-----------------|---------------------|--------------------------|------------------|
| Depth | 10 - 20" (25.4 - 55 | .9cm) | |
| Width | 10 - 24" (25.4 - 61 | 10 - 24" (25.4 - 61.0cm) | |
| | 4.25" (10.8cm) | | |
| | 3.75" (9.5cm) | | |
| 1 | 3.25" (8.3cm) | | |
| Weight Capacity | 300lbs (136.1kg) | 22-24" width | 400lbs (181.4kg) |

^{*}weight based on 16 x 16"

SIZES - INCH (CM)



HOW TO ORDER

Configure model # by selecting one option from each column:

| BASE CODE | WIDTH | DEPTH |
|-----------|--------------------------------|------------|
| NXCABF | 10, 12, 14, 16, 18, 20, 22, 24 | 16, 18, 20 |

Complete Model # Example: NXCABF1616

*Cushion customization available. They can be ordered with a depth reduction of 1, 2 or 3", right or left leg discrepancy of 1 or 2", and upon approval width reductions. See price list for details.

nxt™ NüFIT™ CUSHION

The nxt NüFit cushion is a multi-layer contoured cushion designed for users who need a comfortable cushion with good positioning and are at low to medium risk of skin break down.

WHAT'S INCLUDED

- Foam cushion
- Inner cover
- Outer cover

ACCESSORIES & OPTIONS

- Fluid proof incontinent cover
- Replacement outer cover
- Replacement inner cover
- Pelvic obliquity/lateral pad
- Solid seat insert

SPECIFICATIONS

| Cushion Weight* | 1.8lbs (0.82kg) |
|-----------------|--------------------------|
| Depth | 16 - 20" (40.6 - 50.8cm) |
| Width | 16 - 22" (40.6 - 55.9cm) |
| | 4.25" (10.8cm) |
| | 3.75" (9.5cm) |
| | 3.25" (8.3cm) |
| Weight Capacity | 300lbs (136.1kg) |

^{*}weight based on 16 x 16"

SIZES - INCH (CM)

| WIDTH | | DEPTH | |
|------------------|-----------|-----------|-----------|
| 16 (40.6) | | | |
| 18 (45.7) | 17 (40 7) | 40 (4F 7) | 20 (50 0) |
| 20 (50.8) | 16 (40.6) | 18 (45.7) | 20 (50.8) |
| 22 (55.9) | | | |

HOW TO ORDER

Configure model # by selecting one option from each column:


| BASE CODE WIDTH DEPTH | |
|-----------------------|--|

Complete Model # Example: NXCANF1616

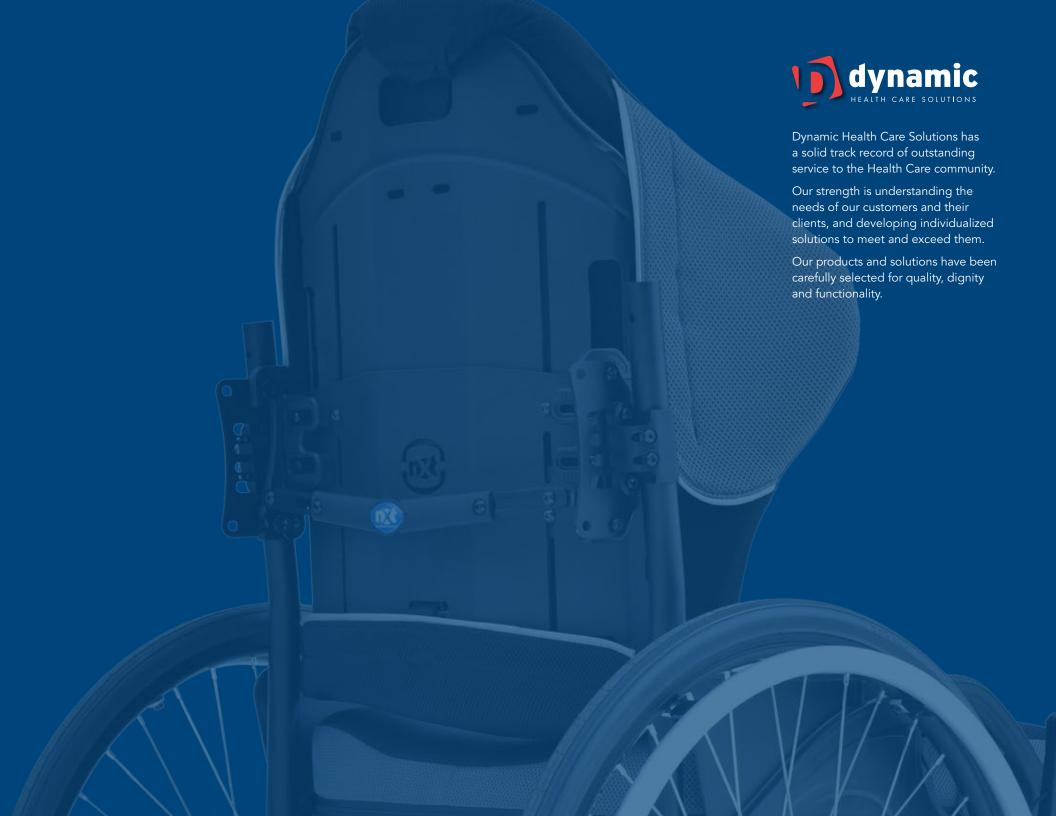
*Cushion customization available. They can be ordered with a depth reduction of 1, 2 or 3", right or left leg discrepancy of 1 or 2", and upon approval width reductions. See price list for details.

- (A) HR foam is cool to touch and not affected by heat build up or extreme cold
- **B** Soft density top layer for comfort and emersion made with antibacterial properties
- © Medium density HR foam provides improved support, positioning and immersion
- Firm HR contour cut foam for stability & durability with SPS technology





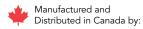






WARRANTY

The nxt[™] Seating Series is manufactured with great care with a focus on quality and function. Each product comes with a two year warranty against manufacturer's defects from the date of purchase and applies to the original purchaser. Dynamic Health Care Solutions reserves the right to repair or replace it free of charge. The warranty does not apply to normal wear and tear, burns, punctures or tears to the cover. See specific product manual for more details.





Dynamic Health Care Solutions 753011 Second Line EHS, Orangeville, ON L9W 5W4

T: (866) 875-2877 • (519) 942-8441 F: (866) 875-2878 • (519) 942-2186

DynamicHCS.com







AVAILABLE FROM: